2021 Campus Safety and Security Survey

Institution: (118684002) User ID: C1186841 PRINT

Screening Questions

Please answer these questions carefully. The answers you provide will determine which screens you will be asked to complete for this data collection.

1. Does your institution provide On-campus Student Housing Facilities?

۲ No.

 \cap Yes. (If Yes is selected, you must enter the number of student housing facilities below and enter Fire Statistics for each facility.)

Number of On-campus Student Housing Facilities:

2. Does your institution have any noncampus buildings or properties?

0
Yes
~
\odot

0

No

3. Have you combined statistics that you received from the local or state police with your institution statistics for this report? If you answer No to this question, you will be asked to provide the data you received from the local and state police separately.

Yes. Local and/or state law enforcement agencies provided us with statistics that we are combining with statistics collected by our campus security authorities.

0

No. We are not combining the statistics because we cannot determine whether the statistics we obtained from local and/or state law enforcement agencies are for oncampus incidents or public property incidents.

0

Not available. We cannot determine if the statistics we obtained from local and/or state law enforcement agencies are for our Clery geography.

0 0 0

Not available. We made a good-faith effort to obtain statistics from local and/or state law enforcement agencies, but the agencies did not comply with our request.

Criminal Offenses - On campus

For each of the following criminal offenses, enter the number reported to have occurred ON CAMPUS.

Criminal offense Total occurrences On campus

2018 2019 2020 a. MURDER/NON-NEGLIGENT MANSLAUGHTER 0

0 0

MANSLAUGHTER BY NEGLIGENCE b.

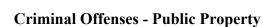
file:///C:/Users/jthompson/Downloads/Lake Center 2021 Campus Safety and Security Survey.html

10/13/21, 7:12 AM

10/13/21, 1.12 AW	2021 Gampus Galety and Security Survey
c. RAPE	
0	
0	
0	
d. FONDLING	
0	
0	
0	
e. INCEST	
0	
0	
0	
f. STATUTORY RAPE	
0	
0	
0	
g. ROBBERY	
0	
0	
0	
h. AGGRAVATED ASSAULT	
0	
0	
0	
i. BURGLARY	
0	
0	
j. MOTOR VEHICLE THEFT	
(Do not include theft <i>from</i> a motor vehicle) 0	
0	
0	
k. ARSON	
0	
0	
0	

Caveat:

If you have changed prior years' data, you must add a caveat explaining the change. Use the following format: "For (YEAR), Line (X) was changed from (A) to (B) because (REASON)."



For each of the following criminal offenses, enter the number reported to have occurred on PUBLIC PROPERTY .

Criminal offense	
Total occurrences on Public Property	
2018	
2019	
2020	
a. MURDER/NON-NEGLIGENT MANSLAUGHTER	
0	
0	
0	
b. MANSLAUGHTER BY NEGLIGENCE	
0	

0	0	
0	0	
c.	c. RAPE	
0	0	
0	0	
0	0	
d.	d. FONDLING	
0	0	
0	0	
0	0	
e.	e. INCEST	
0	0	
	0	
0	0	
f.	f. STATUTORY RAPE	
	0	
	0	
0	0	
	g. ROBBERY	
0	0 0	
0	0	
	0	
	h. AGGRAVATED ASSAULT	
0	0 0	
	0	
	i. BURGLARY	
	0	
0	0	

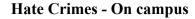
j. MOTOR VEHICLE THEFT

(Do not include theft <i>from</i> a motor vehicle)	
0	
0	
0	
k. ARSON	
0	
0	
0	

Caveat:

0

If you have changed prior years' data, you must add a caveat explaining the change. Use the following format: "For (YEAR), Line (X) was changed from (A) to (B) because (REASON)."



For the criminal offenses listed below, first enter the total number of HATE CRIMES that were reported to have occurred ON CAMPUS . Then break down each total by

category of bias (e.g., race, religion).

YEAR 2020 Criminal offense Total Occurrences of Hate crimes (Category of Bias for crimes) Race

Religion Sexual orientation Gender Gender Identity Disability

Ethnicity National Origin

a. MURDER/ NON-NEGLIGENT MANSLAUGHTER

0	
0	
0	
0	
0	
0	
0	
0	
0	

c. RAPE

0	
0	
0	
0	
0	
0	
0	
0	
0	

d. FONDLING

0		
0		
0		
0		
0		
0		
0		
0		
0		

e. INCEST

0			
0			
0			
0			
0			
0			
0			
0			
0			

f. STATUTORY RAPE

0	
0	
0	
0	
0	
0	
0	
0	
0	

g. ROBBERY

0		
0		
0		
0		
0		
0		
0		
0		
0		
h. AGGRAVATED ASSAULT		
0		

0			
0			
0			
0			
0			
0			
0			

i. BURGLARY

0	
0	
0	
0	
0	
0	
0	
0	
0	

j. MOTOR VEHICLE THEFT

(Do not include theft from a motor vehicle)

0	
0	
0	
0	
0	
0	
0	
0	
0	

k. ARSON

0		
0		
0		
0		
0		
0		
0		
0		
0		

1. SIMPLE ASSAULT

0	
0	
0	
0	
0	
0	
0	
0	
0	

m. LARCENY-THEFT

0	
0	
0	
0	
0	
0	
0	
0	
0	
n. INTIMIDATION	
0	
0	

0	
0	
0	
o. DES	STRUCTION/DAMAGE/ VANDALISM OF PROPERTY
0	
0	
0	
0	
0	
0	
0	
0	
0	

YEAR 2019 Criminal offense Total

Occurrences of Hate crimes (Category of Bias for crimes)

Race Religion Sexual orientation Gender **Gender Identity** Disability Ethnicity National Origin

a. MURDER/ NON-NEGLIGENT MANSLAUGHTER

0	
0	
0	
0	
0	
0	
0	
0	
0	

c. RAPE

0		
0		
0		
0		
0		
0		
0		
0		
0		

d. FONDLING

0			
0			
0			
0			
0			
0			
0			
0			
0			
e. INCEST			

0		
0		
0		
0		
0		
0		
0		
0		
0		

f. STATUTORY RAPE

0		
0		
0		
0		
0		
0		
0		
0		
0		

g. ROBBERY

0		
0		
0		
0		
0		
0		
0		
0		
0		

h. AGGRAVATED ASSAULT

0		
0		
0		
0		
0		
0		
0		
0		
0		

i. BURGLARY

0		
0		
0		
0		
0		
0		
0		
0		
0		

j. MOTOR VEHICLE THEFT

(Do not include theft from a motor vehicle)

0		
0		
0		
0		
0		
0		
0		
0		
0		

k. ARSON

0	
0	
0	
0	
0	
0	
0	
0	
0	
. SIMPLE ASSAULT	
0	
0	

0			
0			
0			
0			
0			
m. LARCENY-THEFT			
0			
0			

0		
0		
0		
0		
0		
0		
0		

n. INTIMIDATION

0	
0	
0	
0	
0	
0	
0	
0	
0	

o. DESTRUCTION/DAMAGE/ VANDALISM OF PROPERTY

0	
0	
0	
0	
0	
0	
0	
0	
0	

YEAR 2018 Criminal offense Total

Occurrences of Hate crimes (Category of Bias for crimes)

Race Religion Sexual orientation Gender **Gender Identity** Disability Ethnicity National Origin

a. MURDER/ NON-NEGLIGENT MANSLAUGHTER

0	
0	
0	
0	
0	
0	
0	
0	
0	
c. RAPE	
0	
0	
0	

10/13/21, 7:12 AM

d. FONDLING

0		
0		
0		
0		
0		
0		
0		
0		

0

e. INCEST

0		
0		
0		
0		
0		
0		
0		
0		
0		

f. STATUTORY RAPE

0	
0	
0	
0	
0	
0	
0	
0	
0	

g. ROBBERY

0 0 0 0 0 0 0 0 0 0			
0 0 0 0 0 0 0 0	0		
0 0 0 0 0 0 0	0		
0 0 0 0 0	0		
0 0 0 0 0	0		
0 0 0 0	0		
0 0 0	0		
0 0	0		
0	0		
	0		

h. AGGRAVATED ASSAULT

0		
0		
0		
0		
0		
0		
0		
0		
0		

i. BURGLARY

0
0
0
0
0
0
0
0
0
j. MOTOR VEHICLE THEFT
0
0

0			
0			
0			
0			
0			
k. ARSON			
0			
0			

0		
0		
0		
0		
0		
0		
0		

1. SIMPLE ASSAULT

0	
0	
0	
0	
0	
0	
0	
0	
0	

m. LARCENY-THEFT

0		
0		
0		
0		
0		
0		
0		
0		
0		

n. INTIMIDATION

0		
0		
0		
0		
0		
0		
0		
0		
0		

o. DESTRUCTION/DAMAGE/ VANDALISM OF PROPERTY

0		
0		
0		
0		
0		
0		
0		
0		
0		

Caveat:

If you have changed prior years' data, you must add a caveat explaining the change. Use the following format: "For (YEAR), Line (X) was changed from (A) to (B) because (REASON)."

Hate Crimes - Public Property

2021 Campus Safety and Security Survey

For the criminal offenses listed below, first enter the total number of HATE CRIMES that were reported to have occurred on PUBLIC PROPERTY . Then break down

each total by category of bias (e.g., race, religion). YEAR 2020 Criminal offense Total Occurrences of Hate crimes (Category of Bias for crimes) Race

Religion
Sexual orientation
Gender
Gender Identity
Disability
Ethnicity
National Origin

a. MURDER/ NON-NEGLIGENT MANSLAUGHTER

0	
0	
0	
0	
0	
0	
0	
0	
0	

c. RAPE

0		
0		
0		
0		
0		
0		
0		
0		
0		

d. FONDLING

0	
0	
0	
0	
0	
0	
0	
0	
0	

e. INCEST

0		
0		
0		
0		
0		
0		
0		
0		
0		

f. STATUTORY RAPE

0	
0	
0	
0	
0	
0	
0	
0	
0	
g. ROBBERY	

0		
0		
0		
0		
0		
0		
0		
0		

h. AGGRAVATED ASSAULT

0	
0	
0	
0	
0	
0	
0	
0	
0	

i. BURGLARY

0		
0		
0		
0		
0		
0		
0		
0		
0		

j. MOTOR VEHICLE THEFT

(Do not include theft from a motor vehicle)

0	
0	
0	
0	
0	
0	
0	
0	
0	

k. ARSON

0		
0		
0		
0		
0		
0		
0		
0		
0		

1. SIMPLE ASSAULT

0		
0		
0		
0		
0		
0		
0		
0		
0		

m. LARCENY-THEFT

0			
0			
0			
0			
0			

0	
0	
0	
n. INTIMIDATION	
0	
0	
0	
0	
0	
0	
0	
0	
0	

o. DESTRUCTION/DAMAGE/ VANDALISM OF PROPERTY

0	
0	
0	
0	
0	
0	
0	
0	
0	

YEAR 2019

Criminal offense Total Occurrences of Hate crimes (Category of Bias for crimes)

Race
Religion
Sexual orientation
Gender
Gender Identity
Disability
Ethnicity
National Origin

a. MURDER/ NON-NEGLIGENT MANSLAUGHTER

0	
0	
0	
0	
0	
0	
0	
0	
0	

c. RAPE

0		
0		
0		
0		
0		
0		
0		
0		
0		
0		
d. FONDLING		
d. FONDLING		

0

e. INCEST	
0	
0	
0	
0	
0	
0	
0	
0	

f. STATUTORY RAPE

0

0		
0		
0		
0		
0		
0		
0		
0		
0		

g. ROBBERY

0		
0		
0		
0		
0		
0		
0		
0		
0		

h. AGGRAVATED ASSAULT

0	
0	
0	
0	
0	
0	
0	
0	
0	

i. BURGLARY

0		
0		
0		
0		
0		
0		
0		
0		
0		

j. MOTOR VEHICLE THEFT

0

(Do not include theft *from* a motor vehicle)

(Do not mende ment from a motor venicle)	
0	
0	
0	
0	
0	
0	
0	
0	
0	
k. ARSON	
0	

0		
0		
0		
0		
0		
0		
0		

1. SIMPLE ASSAULT

0	
0	
0	
0	
0	
0	
0	
0	
0	

m. LARCENY-THEFT

0	
0	
0	
0	
0	
0	
0	
0	
0	

n. INTIMIDATION

0	
0	
0	
0	
0	
0	
0	
0	
0	

o. DESTRUCTION/DAMAGE/ VANDALISM OF PROPERTY

0	
0	
0	
0	
0	
0	
0	
0	
0	

YEAR 2018 Criminal offense

Total Occurrences of Hate crimes (Category of Bias for crimes)

a. MURDER/ NON-NEGLIGENT MANSLAUGHTER

0		
0		
0		
0		
0		
0		

0	
0	
0	
c. 1	RAPE
0	
0	
0	
0	
0	
0	
0	
0	

d. FONDLING

0

0	
0	
0	
0	
0	
0	
0	
0	
0	

e. INCEST

0		
0		
0		
0		
0		
0		
0		
0		
0		

f. STATUTORY RAPE

0	
0	
0	
0	
0	
0	
0	
0	
0	

g. ROBBERY

•		
0		
0		
0		
0		
0		
0		
0		
0		
0		

h. AGGRAVATED ASSAULT

0	
0	
0	
0	
0	
0	
0	
0	
0	
0	
i. BURGLARY	

0		
0		
0		
0		
0		
0		
0		
0		

j. MOTOR VEHICLE THEFT

0		
0		
0		
0		
0		
0		
0		
0		
0		

k. ARSON

0		
0		
0		
0		
0		
0		
0		
0		
0		

1. SIMPLE ASSAULT

0		
0		
0		
0		
0		
0		
0		
0		
0		

m. LARCENY-THEFT

0	
0	
0	
0	
0	
0	
0	
0	
0	

n. INTIMIDATION

0	
0	
0	
0	
0	
0	
0	
0	
0	
o. DE	ESTRUCTION/DAMAGE/ VANDALISM OF PROPERTY
0	

0	
0	
0	
0	
0	
0	

Caveat:

If you have changed prior years' data, you must add a caveat explaining the change. Use the following format: "For (YEAR), Line (X) was changed from (A) to (B) because (REASON)."



VAWA Offenses - On Campus

For each of the following crimes, enter the number reported to have occurred ON CAMPUS .

Crime

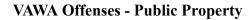
20 20

Total occurences On Campus

	2018 2019 2020
;	a. DOMESTIC VIOLENCE
	0
	0
	0
i	b. DATING VIOLENCE
	0
	0
	0
,	c. STALKING
	0
	0
	0

Caveat:

If you have changed prior years' data, you must add a caveat explaining the change. Use the following format: "For (YEAR), Line (X) was changed from (A) to (B) because (REASON).



For each of the following crimes, enter the number reported to have occurred on PUBLIC PROPERTY .

Crime Total occurences on Public Property

2018 2019

2020

a. DOMESTIC VIOLENCE

0			
0			
0			
b. DATING VIOLENCE			
0			
0			
0			
c. STALKING			
0			
0			
0			

Caveat:

If you have changed prior years' data, you must add a caveat explaining the change. Use the following format: "For (YEAR), Line (X) was changed from (A) to (B) because (REASON)."



Arrests - On campus

Enter the number of ARRESTS for each of the following crimes that occurred ON CAMPUS .

Crime

Number of Arrests

2018 2019 2020

a. WEAPONS: CARRYING, POSSESSING, ETC.

0	
0	
0	
b. DRUG ABUSE VIOLATIONS	
0	
0	
0	
c. LIQUOR LAW VIOLATIONS	
0	
0	
0	

Please Note: Do NOT include drunkenness or driving under the influence in liquor law violations.

Caveat:

If you have changed prior years' data, you must add a caveat explaining the change. Use the following format: "For (YEAR), Line (X) was changed from (A) to (B) because (REASON)."



Arrests - Public Property

Enter the number of ARRESTS for each of the following crimes that occurred on PUBLIC PROPERTY.

Crime Number of

Number of Arrests

2018 2019

2020

a. WEAPONS: CARRYING, POSSESSING, ETC.

0		
0		
0		
0		
b. DRUG ABUSE VIOLATIONS		
0		
0		
0		
c. LIQUOR LAW VIOLATIONS		
0		
0		
0		

Please Note: Do NOT include drunkenness or driving under the influence in liquor law violations.

Caveat:

If you have changed prior years' data, you must add a caveat explaining the change. Use the following format: "For (YEAR), Line (X) was changed from (A) to (B) because (REASON)."



Disciplinary Actions - On Campus

Enter the number of persons REFERRED FOR DISCIPLINARY ACTION for crimes that occurred ON CAMPUS for each of the following categories.

Do not include disciplinary actions that were strictly for school policy violations. If the disciplinary action is the result of an arrest, please do not count it here; count the violation as 1 arrest. Crime Number of persons referred for Disciplinary Action 2018 2019 2020 a. WEAPONS: CARRYING, POSSESSING, ETC. 0 0 0 b. DRUG ABUSE VIOLATIONS 0 0 0 c. LIQUOR LAW VIOLATIONS 0 0 0

Please Note: Do NOT include drunkenness or driving under the influence in liquor law violations.

file:///C:/Users/jthompson/Downloads/Lake_Center_2021 Campus Safety and Security Survey.html

Caveat:

If you have changed prior years' data, you must add a caveat explaining the change. Use the following format: "For (YEAR), Line (X) was changed from (A) to (B) because (REASON)."



Disciplinary Actions - Public Property

Enter the number of persons REFERRED FOR DISCIPLINARY ACTION for crimes that occurred on PUBLIC PROPERTY for each of the following categories.

Enter the number of persons. Reference for bisen enter of the first and becared on Tobele TROTERT for each of the for
Do not include disciplinary actions that were strictly for school policy violations. If the disciplinary action is the result of an arrest, please do not count it here; count the violation as 1 arrest. Crime Number of persons referred for Disciplinary Action
2018 2019 2020
a. WEAPONS: CARRYING, POSSESSING, ETC.
0
0
0
b. DRUG ABUSE VIOLATIONS
0
0
0
c. LIQUOR LAW VIOLATIONS
0

0 0

Please Note: Do NOT include drunkenness or driving under the influence in liquor law violations.

Caveat:

If you have changed prior years' data, you must add a caveat explaining the change. Use the following format: "For (YEAR), Line (X) was changed from (A) to (B) because (REASON)."



Unfounded Crimes

Of those crimes that occurred ON CAMPUS, in ON-CAMPUS STUDENT HOUSING FACILITIES, on or in NONCAMPUS property or buildings, and on

PUBLIC PROPERTY, enter the number of crimes that were unfounded.

The total number of unfounded crimes should include all criminal offenses, hate crimes, domestic violence, dating violence, or stalking incidents that have been unfounded. Arrests and disciplinary actions cannot be unfounded.

Number

2018 2019 2020

a. TOTAL UNFOUNDED CRIMES

0 0 0 Please Note: If a reported crime is investigated by law enforcement authorities and found to be false or baseless, the crime is "unfounded." Only sworn or commissioned law enforcement personnel may unfound a crime.

Count unfounded crimes in the year in which they were originally reported.

Caveat:

If you have changed prior years' data, you must add a caveat explaining the change. Use the following format: "For (YEAR), Line (X) was changed from (A) to (B) because (REASON)."